

Safe Harbour



The presentation has been prepared by Meghmani Organochem Limited ("MOL" or the "Company") solely for information purposes and does not constitute an offer to sell or, recommendation or solicitation of an offer to subscribe for or purchase any securities and nothing contained herein shall form the basis of any contract or commitment whatsoever.

The information contained in this Presentation should be considered in the context of the circumstances prevailing at the time and has not been, and will not be, updated to reflect material developments which may occur after the date of the Presentation. The information set out herein may be subject to updating, completion, revision, verification and amendment and such information may change materially. This presentation is based on the economic, regulatory, market and other conditions as in effect on the date hereof including outstanding position of some persons presenting this. It should be understood that subsequent developments may affect the information contained in this presentation, which neither the Company nor its affiliates, advisors or representatives are under an obligation to update, revise or affirm.

You acknowledge and agree that the Company and/or its affiliated companies and/or their respective employees and/or agents have no responsibility or liability (express or implied) whatsoever and howsoever arising (including, without limitation for any claim, proceedings, action, suits, losses, expenses, damages or costs) which may be brought against or suffered by any person as a result of acting in reliance upon the whole or any part of the contents of this Presentation and neither the Company, its affiliated companies nor their respective employees or agents accepts any liability for any error, omission or misstatement, negligent or otherwise, in this Presentation and any liability in respect of the Presentation or any inaccuracy therein or omission therefrom which might otherwise arise is hereby expressly disclaimed.

Certain statements contained in this Presentation may be statements of the Company's beliefs, plans and expectations about the future and other forward looking statements that are based on management's current expectations or beliefs as well as a number of assumptions about the Company's operations and factors beyond the Company's control or third party sources and involve known and unknown risks and uncertainties that could cause actual results to differ materially from those contemplated by the relevant forward looking statements. Forward looking statements contained in this Presentation regarding past trends or activities should not be taken as a representation that such trends or activities will continue in the future. There is no obligation to update or revise any forward looking statements, whether as a result of new information, future events or otherwise. You should not place undue reliance on forward looking statements, which speak only as of the date of this Presentation.

From the Desk of the Chairman – The growth is inevitable





Good and transparent business practices.

"We are committed to follow **good and transparent business practices**. These Ethical Values shall be the base and the backbone for all our endeavors to achieve our 'Corporate Vision'.

Committed to Core Business Strengths

We are committed to stick to our core businesses in Organic Chemistry. This sector offers innumerable growth opportunities. At the same time, we are seriously concerned and making constant endeavours to improve Environmental and Safety Standards.

Sustainable and Scalable business opportunities

On business front, worldwide, India is being seen as a strong option to China in many product categories, more in Chemicals and Pigments. Strong and adequate manufacturing base - infrastructure; plant compatibility; scope for rapid expansion; wider product range and geographical reach are some of the virtues which will help MOL to command sustainable long term position

.

'On going' ambitious business expansion plans – CapEx commitment of Rs 750 Crs. Spread in next 3 years up to FY 2024, largely funded with combination of internal accruals and low cost debts.

Dividend Pay-out Ratio

We have been consistently raising Dividend pay-outs for the past few years. Despite huge CapEx commitments and needs to support our growth plans, we are committed to formulate a very sound and sustainable Dividend Distribution Policy of around 17% to 20% of PAT, as Dividend pay-out to the Shareholders

The Corporate Vision



To constantly endeavour to create sustainable position as one of the leading and diversified chemical companies with strong manufacturing base in 'Organic Chemistry' aiming global presence with worldwide product acceptability.

monto

Core Values



- Integrity
- Credibility
- Being Human
- Law abiding
- Environment and Safety

Leading Diversified Chemicals Company Poised for Rapid Growth





Pigments

- Started in 1986
- Amongst top 3 global Phthalocyanine based pigment players
- 14% global market share
- FY21 Revenues: Rs 5,784 Mn
- EBITDA Margin: 18.1%
- 36% of Overall Company Revenues
- Expanding into new geographies
- Exploring foray into new pigments



Agrochemicals

- Started in 1995
- Among Top 10 producers of pesticides in India
- Products across entire value chain
- FY21 Revenues: Rs 10,451 Mn
- EBITDA Margin: 22.4%
- 64% of Overall Company Revenues
- Doubled capacity of 2,4-D to 21.6K TPA, Commissioned New Formulation Unit
- Setting up new multipurpose plant (New Molecules)

Financials Highlights: FY20-21

Revenues – Rs 16,234 Mn (8.0% CAGR*)

EBITDA Margin – 17.2% PAT Margin – 11.4% EBITDA – Rs 2,799 Mn (16.0% CAGR*)

Debt / Equity - 0.23x

PAT – Rs 1,850 Mn (35.0% CAGR*)

ROCE - 17.1% ROE - 17.2%

The Growth we see by FY 2024 – Aspirations



The Top Line for the Company

~Rs 3000 Crs.

Revenue from AgroChem

~Rs 2000 Crs.

Revenue from Pigment

~Rs 1000 Crs.

The EBIDTA for the Company

~Rs 510 Crs.

■ The EBIDTA – AgroChem

~Rs 360 Crs.

The EBIDTA – Pigment

~Rs.150 Crs.

These forward looking statements are subject to dynamic business conditions and several factors or acts beyond the control of the management which may have bearing on the ultimate results

Most Consistent and Sustainable in many aspects......



- EBDITA above industry average in both AgroChem and Pigments
- ROCE above 15.5 % for last 3 years
- ROE of 17 % + for last 3 years
- Consistently paying dividend
- Consistent financial policies for most appropriate Capital Allocations in core business
- Consistently Improving debt to equity. D/E of less than 0.50 in last 3 years
- Constant Focus on backward integration resulting in better supply chain and cost control management

Growth Plans how we envisage to achieve by FY 2024; Company as a whole

CHEMISTRY OF SUCCESS AT WORK

subject to market dynamics and relevant business scenario affecting company's performance

Year	2021-22	2022-23	2023-24	
	2000	2500	3000	
Topline (Cr)	Agro- 1325	Agro- 1675	Agro- 2000	
	Pigment- 675	Pigment- 825	Pigment- 1000	
EBITDA % #	17-19%	17-19%	17-19%	
	Agro- 18-20 %	Agro- 18-20 %	Agro- 18-20 %	
	Pigment-14-16%	Pigment-14-16%	Pigment-14-16%	
Dividend	17-20% of PAT			
Cap Ex plan (Cr)	400	250	100	
Free Cash Flow (Cr) ##	~60	~175	~325	
Debt Equity Ratio	<0.50			
EBIDTA / Interest	20 X	20 X	25 X	

[#] Average Industry EBITDA - Agro 17-19% and Pigment 13-15%

^{##} Free cash after considering Capex, Dividend, New TLs and repayment of term loans

Growth Plan-Agro Division – Achieve Top line of Rs. 2000 Cr by FY 24



Project	Capex (Rs. Crs.)	Expected date of Completion	Expected Revenue (Rs. Crs.)
2,4-D (Capacity – 10.8K TPA)	127	Commissioned in FY 21	200
Formulation Plant	25	Commissioned in FY 21	100
Multi Purpose Plant (New Molecules)	310 #	Q2 FY 23	600
Total	462		900

[#] Capex incurred in FY21: Rs 20 Cr. Capex planned FY 22 Rs 200 Cr and FY 23 Rs 90 Cr

What is on Drawing Board?



Management is confident of sustainable growth in Pigment beyond Phthalocyanine Pigment Blue and Green.

Management is seriously considering to foray into new and lucrative variant of Pigment.

Details will be shared at appropriate time

Growth Drivers – AgroChem Business as well as Pigment businesses

Industry as whole



Growth Drivers - Industry as whole

- Both AgroChem as well as Pigment industries are poised for sustainable growth for the next foreseeable 5 -7 years time span. The China plus one factors strengthens this premise.
- Limited arable land coupled with increasing use of Crop protections chemicals for better yield
- Domestic consumption @ 0.6 Kg/Acre in India Vs 7-10Kg / Acre Globally
- Preference for Indian Chemical Manufacturers against China in the Global Market



Growth Drivers – Specific to the Company

- Well integrated manufacturing base and with expandable plant capacities located in chemical hub of Gujarat.
- Enough Land bank with regulatory approvals along with basic infrastructure
- The company has *strong pool of product basket*. The product *reach and distribution* too, are well diversified geographically with presence in almost every continent.
- Appropriate capital allocation across business segments

Revenue Drivers - AgroChem as well as Pigment Businesses

Micro - Company Specific



Revenue Drivers- Specific to the Company

- Deep and sustained penetration of over 2 decades in Agro based World economies like Brazil and Latin American countries besides in Asian, European and African countries having different Agri cycles supporting businesses all round the year.
- Registration strength 650+ CIB and Exports. Wide geographical spread across all continents with High Customer recall rate
- Sizeable registrations support growing Multi Crop including Soyabeans, Sugarcane, Paddy, Cotton, Maize and wheat besides pulses
- Manufacturing facilities strategically located and flexibility of operations
- Capability to develop newer molecules at competitive cost backed up by inhouse product development efforts.
- Backward integration which helps in reducing the dependency on input supplies besides offers cost competitive advantage.

Financial Policies, Capital Allocation and Dividend



Capital Allocation Criteria:

- ✓ New Project with focus on backward and forward integration
- ✓ New projects with ROE of 16%+
- ✓ Payback period 4-5 years

Consistently improving Debt/Equity :

From 0.56 in 2017 to 0.23 in FY21. We envisage to maintain Debt Equity ~ 0.5

Net Working Capital days (Debtors + Inventory - Payables) :

Improving NWC days from 130 in FY 2017 to 113 days in FY21. Target to maintain NWC days less than 115 days.

- The company has stable Forex Risk management policy in place
- Dividend :
 - ✓ Steadily raising year after year. Dividend @ 140% for FY 20-21
 - ✓ Dividend payout improved from 6% in FY 18 to 19% in FY 20-21.

The Board of Directors













Mr. Jayanti Patel Executive Chairman

- 37 yrs of experience
- Overseas international marketing
- B.E (Chemical)

Mr. Ashish Soparkar Managing Director

- 37 yrs of experience
- Overseas corporate affairs & finance
- B.E (Chemical)

Mr. Natwarlal Patel Managing Director

- 35 yrs of experience
- Overseas technical matters & marketing in Agrochemical division
- MSc degree

Mr. Ramesh Patel Executive Director

- 31 yrs of experience
- Overseas purchasing function & liaisons with govt. / regulatory bodies
- B.A degree

Mr. Anand Patel Executive Director

- 28 yrs of experience
- Overseas pigments marketing, manufacturing
- BSc degree

The Second Generation in Charge of Business Operations





Mr. Ankit Patel CEO (MOL)

- More than 12 yrs of experience
- Executive Director at MFL
- M.S. (Engg Management) from Australia & MBA from Singapore



Mr. Darshan Patel COO (Pigments) MOL

- More than 10 yrs of experience
- Executive Director at MFL
- Heads Pigments
- M.S. (Engg Management) from Australia and MBA from USA



Mr. Karana Patel COO (Agrochemicals) MOL

- More than 12 yrs of experience
- Executive Director at MFL
- Heads Operations, Projects & procurement
- Diploma (Chemical), B.E. (Chemical) from USA

The Independent Directors







for Health Unity Limited, ACME

Diet Care Private Limited



Prof. (Dr.) Ganapati Yadav is Padmashri Awardee, by President of India. He has recently retired from the position of Vice Chancellor of Institute of Chemical Technology (ICT). With numerous honours and distinctions for his contributions to green chemistry and engineering, catalysis science and engineering, chemical reaction engineering, nanotechnology and energy engineering, he has authored over 300 original research papers in 51 cross-disciplinary international peer-reviewed journals. He is independent director on the board of Aarti Industries, Godrej Industries Ltd, Bhageria Industries Ltd and Clean science and Technology Ltd.



Ms. Urvashi Dhirubhai Shah holds Bachelor of Arts (BA) Degree with Economics and having First class First rank of Gujarat University. She is practicing with Income Tax appellate Tribunal since last 15 years. Ms. Urvashi Shah is on the Board of Brady & Morris Engineering Co Ltd. (Bombay) as Non Executive Independent Director.

The Independent Directors





commercial partnerships. He has worked with some

of the world's biggest organizations like Unisys,

Bristol Myers Squibb, Sara Lee, Samsung, Compaq,

New Zealand Milk, and Motorola.

(Indian





Mr. C S Liew is resident in Singapore, is B.S. in Agronomy & Pest Management from Iowa State University, USA (High Scholarship Student) in 1979. He has also obtained Diploma in Marketing from Institute of Marketing, UK through self-study in 1986. Mr. Liew has 11 years of experience of heading Singapore Representative Office of Uniroyal Chemical Co. Inc., (renamed Chemtura).

Mr. Liew was holding position of Director and Regional Manager of Nufarm (Asia) Pte Ltd, a wholly-owned subsidiary of Nufarm Ltd., Australia. He is Managing Director of Pacific Agriscience Pte Ltd

FY '21 Results: Profit & Loss Statement



Particulars (Rs. in Mn)	FY21	FY20*	<i>YoY%</i>
Revenue from Operations	16,234	16,247	-0.1%
COGS	8,975	10,067	-10.8%
Gross Profit	7,260	6,180	17.5%
Gross Margins %	44.7%	38.0%	668 bps
Employee Expenses	1,004	828	21.3%
Other Expenses	3,456	2,989	15.6%
EBITDA	2,799	2,363	18.5%
EBITDA Margin %	17.2%	14.5%	270 bps
Depreciation	506	475	6.6%
EBIT	2,293	1,888	21.5%
Finance Cost	112	314	-64.5%
Other Income	247	781	-68.4%
Exceptional Items	(65)	-	N.A.
PBT	2,493	2,355	5.9%
Taxes	643	425	51.2%
PAT	1,850	1,929	-4.1%
PAT Margin %	11.4%	11.9%	-48 bps
EPS	7.28	7.59	-4.1%

^{*}FY20 reported figures are for the period 15th Oct. 2019 to 31st March 2020. (From the date of incorporation of Meghmani Organochem Limited) However, for performance comparison full year figures is considered as Agrochemicals and Pigment business is demerged on going concern basis.

Balance Sheet Statement FY 2021



Particulars (Rs. in Mn)	Mar 21	*Mar 20	Particulars (Rs. in Mn)	Mar 21	*Mar 20
Equity & Liabilities			Assets		
Share Capital	254	254	Property, Plant & Equipment	6,286	4,646
Reserves & Surplus	11,418	9,654	Capital WIP	1,059	964
Shareholder's Funds	11,673	9,908	Intangible Assets	111	203
			Financial Assets	2,126	112
Long-term borrowings	1,232	556	Other Non-current assets	80	149
Other financial liabilities	67	70	Non-current assets (Tax)	128	66
Provisions	135	115	Investment in Subsidiaries	14	1,825
Deferred tax liabilities (Net)	443	278	Non - Current Assets	9,805	7,966
Non - Current Liabilities	1,877	1,019	Inventories	3,732	2,965
			Trade Receivables	4,059	4,638
Short-term Borrowings	988	1,673	Cash & Cash Equivalents	211	83
Trade Payables	3,390	2,347	Investment	1,024	-
Other Current Liabilities	1,549	1,313	Loans and advances	4	4
Current Tax Liabilities (Net)	193	178	Other Current Assets	835	781
Current Liabilities	6,121	5,510	Current Assets	9,866	8,471
Total Equity & Liabilities	19,671	16,437	Total Assets	19,671	16,437

^{*}FY20 reported figures are for the period 15th Oct. 2019 to 31st March 2020. (From the date of incorporation of Meghmani Organochem Limited) However, for performance comparison full year figures is considered as Agrochemicals and Pigment business is demerged on going concern basis.

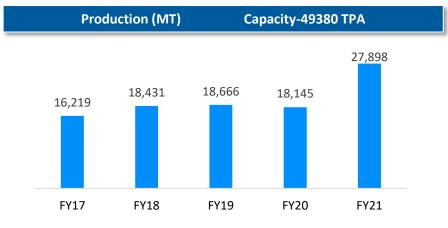


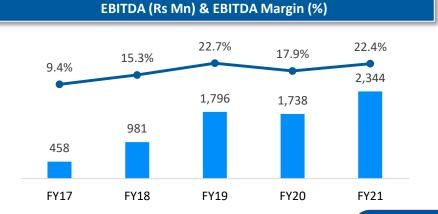
Financial Performance at a Glance

Agrochemicals Business: Operational Overview



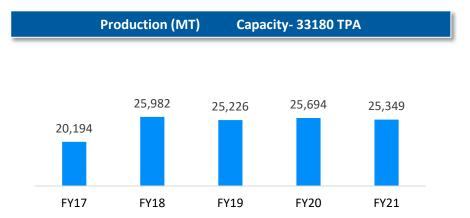


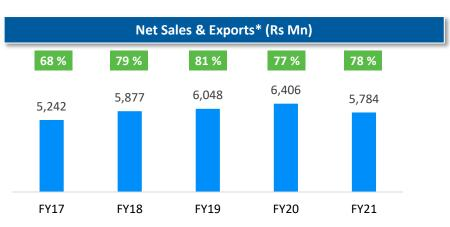


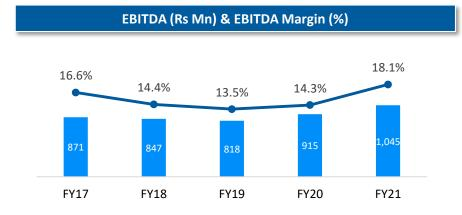


Pigments Business: Operational Overview





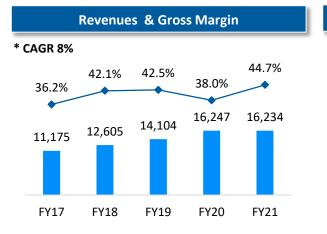


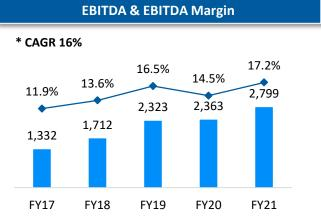


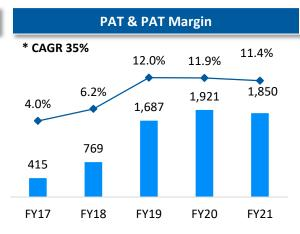
Financial Snapshot

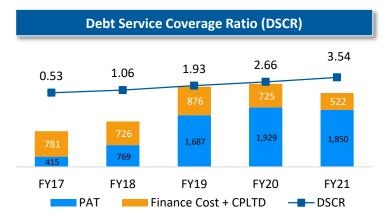


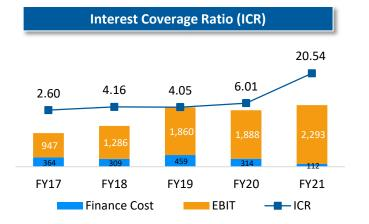
Rs Mn







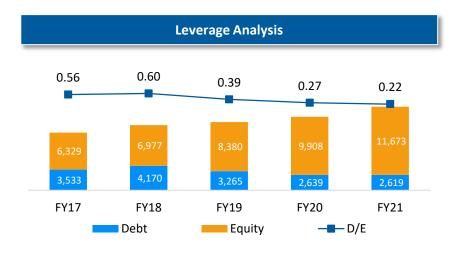


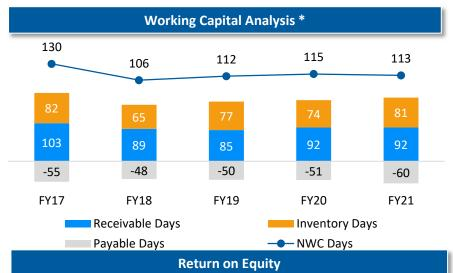


Financial Snapshot



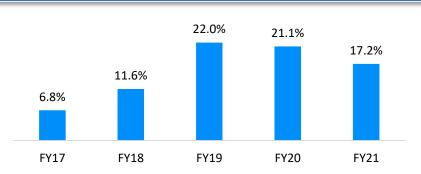






Return on Capital Employed





²⁶

For Further Queries:







Gurjant Singh Chahal, CFO

Email: ir@meghmani.com Phone: +91-79717 61000 Mr. Bharat Mody Advisor – IR Strategies

Email: ir@meghmani.com Phone: 98980 46584

DICKENSON

Hiral Keniya / Vikash Verma, IR Consultants

Contact: 90296 62801 / 96640 09029 Email: meghmani@dickensonworld.com